

Proposal by Germany

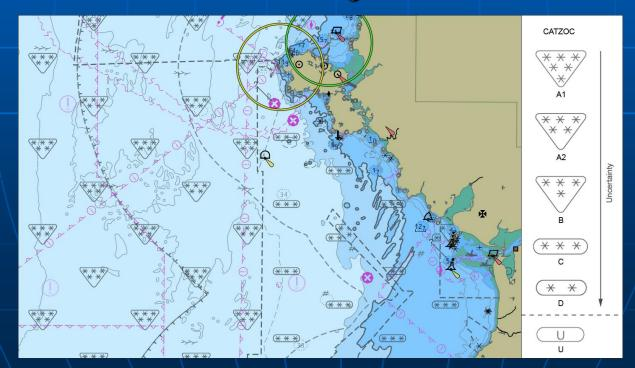
New portrayal solution

for

Data Quality Indicators (M_QUAL/CATZOC)

Background

- Current situation
 - Insufficient acceptance of CATZOC symbolization
 - Insufficient understanding of CATZOC meaning





Development of new solutions

- Data Quality; 5 level approach
 - Quality Level 1/Oceanic
 - Quality Level 2
 - Quality Level 3
 - Quality Level 4
 - Quality Level 5/Unassessed



Development of new solutions

- Data Quality Portrayal
 - No accepted solution availbale



Development of new solutions

- + What to do?
 - Invite fresh idea
 - Open the horizon
 - Check scientific approaches



Research on alternative solutions

- Contracting partner
 - Fraunhofer Institute for Graphic Solutions
- Research and consideration of existing proposals




What Where How



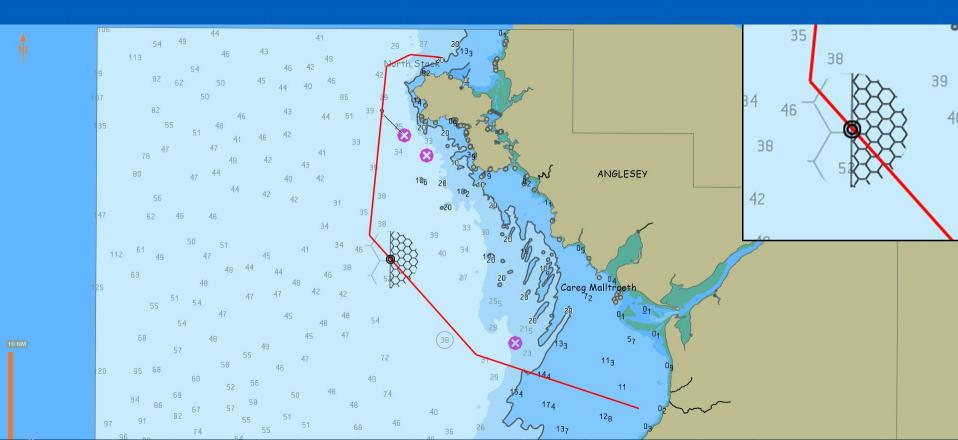
- Visualisaton only along the route by defined wide (depending of ship's speed)
- Texture overlay with different levels of transparency

Less texture
more transparency
more quality data

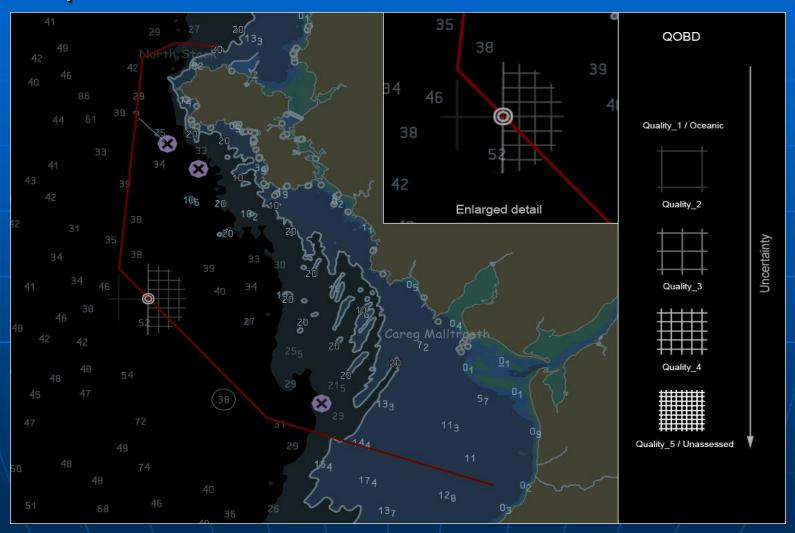


dense texture
less transparency
less quality data

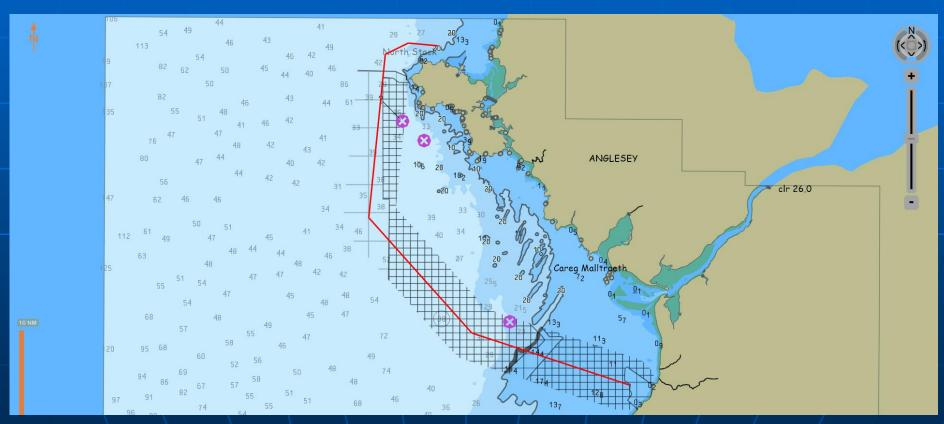














Action requested of NCWG

- Take note of the paper
- + Discuss and consider the paper
- Continue the development of the portrayal of data quality indicators

